

WATERHOUSE GARDENS

FLOORPLATE

Level 1-22

 A12 - Type A2.01
 Metric
 Imperial

 Living/ Kitchen
 6.02m x 7.71m
 19.75ft x 25.33ft

 Bedroom 1
 3.3m x 3.67m
 10.83ft x 12.04ft

 Bedroom 2
 2.98m x 3.51m
 9.78ft x 11.52ft

 Total
 70.4m²
 757.48ft²

 A13 Type A2.02
 Metric
 Imperial

 Living/ Kitchen
 7.71m x 5.74m
 25.29ft x 18.83ft

 Bedroom 1
 3.65m x 3.28m
 11.98ft x 10.76ft

 Bedroom 2
 3.65m x 2.79m
 11.98ft x 9.15ft

 Total
 70.3m²
 756.70ft²

 A14 - Type A2.03
 Metric
 Imperial

 Living/ Kitchen
 6.30m x 4.45m
 20.67ft x 14.56ft

 Bedroom 1
 4.23m x 3.28m
 13.88ft x 10.76ft

 Bedroom 2
 3.03m x 4.10m
 9.94ft x 13.45ft

 Total
 70.1m²
 754.55ft²

 A15 - Type A2.04
 Metric
 Imperial

 Living/ Kitchen
 7.61m x 3.32m
 24.97ft x 10.89ft

 Bedroom 1
 3.11m x 3.65m
 10.20ft x 11.98ft

 Bedroom 2
 5.50m x 2.41m
 18.04ft x 7.91ft

 Total
 70.1m²
 754.55ft²

 A16 - Type A2.05
 Metric
 Imperial

 Living/ Kitchen
 7.71m x 3.71m
 25.33ft x 12.18ft

 Bedroom 1
 5.85m x 2.72m
 19.19ft x 9.93ft

 Bedroom 2
 3.60m x 2.72m
 11.81ft x 8.92ft

 Total
 70.2m²
 755.6266ft

| A17 - Type A1.02 | Metric | Imperial | Living/ Kitchen | 7.71 m x 2.97 m | 25.33ft x 9.77ft | Bedroom 1 | 3.26 m x 2.98 m | 10.70ft x 9.78ft | Total | 40.4 m² | 434.86 ft² |

 A18 - Type A2.06
 Metric
 Imperial

 Living/ Kitchen
 7.21 m x 4.05 m
 23.66ft x 13.29ft

 Bedroom 1
 4.95 m x 3.96 m
 16.24ft x 12.99ft

 Bedroom 2
 3.22 m x 2.98 m
 10.56ft x 9.78ft

 Total
 69.8m²
 751.32ft²

Unit Type

1 Bed 2 Bed

3 Bed

KEY

WS Wardrobe Space
St Store Cupboard/

Water Cylinder

Apartment Locator

How to identify your apartment number

Block Level Unit = Postal Number

A 1 1 = A11

A 23 2 = A232



DUTTON STREET





All dimensions are taken approximately from the middle of the nom $\langle c \rangle$. Each layout may vary. All measurements may vary within the tolerance percentage agreed. The dimensions are not intended for use for carpet/flooring sizes, appliances or furniture. Kitchen layoutis indicative only and may be subject to change. Specification and finishes are subject to change if materials and appliances are discontinued or not readily available. Please ask Sales Consultant for further information.

FLOORPLATE

Level 23

A231 - Type A4.01 6.60m x 5.72m 8.93m x 4.82m 21.65ft x 18.77ft 29.29ft x 15.81ft Living Kitchen Total 113.4m² 1,220.63ft2

A232 - Type A4.02 68.14ft x 25.26ft 1,208.78ft² Living/ Kitchen Total 20.77m x 7.70m 112.3m²

A233 - Type A4.03 Metric 13.35m x 7.71m 99.3m² Imperial 43.80ft x 25.33ft 1,068.87ft²

DUTTON STREET





1 Bed 2 Bed 3 Bed

KEY

WS Wardrobe Space Store Cupboard/ Water Cylinder ST

Apartment Locator

How to identify your apartment number

Level	Unit	=	Postal Number
1	1	=	A11
23	2	=	A232
	1	1 1	1 1 =





All dimensions are taken approximately from the middle of the oom $\langle c \rangle$. Each layout may vary. All measurements may vary within the tolerance percentage agreed. The dimensions are not intended for use for carpet/flooring sizes, appliances or furniture. Kitchen layoutis indicative only and may be subject to change. Specification and finishes are subject to change if materials and appliances are discontinued or not readily available. Please ask Sales Consultant for further information.

Level 24

A231 - Type A4.01

Metric 8.94m x 5.67m 7.69m x 2.73m 6.26m x 2.89m 113.22m² 29.33ft x 18.64ft 25.23ft x 8.96ft 20.54ft x 9.48ft Bedroom 1 Bedroom 2 Bedroom 3 Total 1,218.69ft²

A232 - Type A4.02 Bedroom 1

7.81m x 5.55m 25.62ft x 18.21ft 7.79m x 4.47m 7.23m x 3.62m 112.37m² Bedroom 2 25.56ft x 14.70ft 23.72ft x 11.88ft Bedroom 3

Total 1,209.54ft²

A233 - Type A4.03 7.01m x 4.45m 5.96m x 4.26m 5.49m x 2.86m 23.00ft x 14.60ft 19.55ft x 13.99ft 18.01ft x 9.42ft Bedroom 1 Bedroom 2 Bedroom 3 Total 88.29m² 950.34ft²

Unit Type

1 Bed 2 Bed

KEY

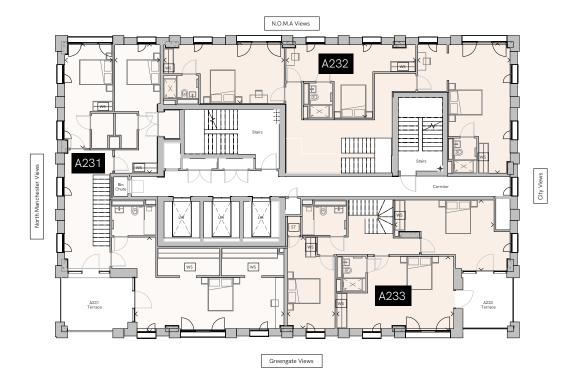
WS Wardrobe Space

ST Store Cupboard/ Water Cylinder

Apartment Locator How to identify your apartment number

Postal Block Level Number A11 23 A232 2

DUTTON STREET



Site Plan

LEVEL



All dimensions are taken approximately from the middle of the oom (< >). Each layout may vary. All measurements may vary within the tolerance percentage agreed. The dimensions are not intended for use for carpet/flooring sizes, appliances or furniture. Kitchen layoutis indicative only and may be subject to change. Specification and finishes are subject to change if materials and appliances are discontinued or not readily available. Please ask Sales Consultant for further information.

FLOORPLATE

Level 25

A11 - Type A3.01 Living/ Kitchen Bedroom 1 Bedroom 2 Total

14.00m x 7.67m 7.73m x 6.94m 7.76m x 5.61m

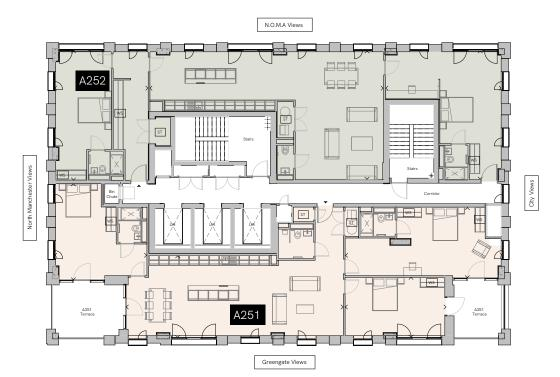
45.93ft x 25.19ft 25.36ft x 22.74ft 25.46ft x 18.41ft 1,677.01ft²

A12 - Type A2.07 Living/ Kitchen Bedroom 1

Bedroom 2 Bedroom 3 Total Metric 13.02m x 4.94m 9.42m x 4.26m 5.78m x 5.53m 5.97m x 3.61m 157.9m²

Imperial 42.73ft x 16.21ft 30.91ft x 13.99ft 18.96ft x 18.14ft 19.59ft x 11.84ft 1,699.62ft²

DUTTON STREET



Unit Type

1 Bed 2 Bed

3 Bed

Postal

KEY

WS Wardrobe Space

Store Cupboard/ ST Water Cylinder

Apartment Locator

How to identify your apartment number

Block Level Unit Number A11 23 A232

Site Plan

LEVEL

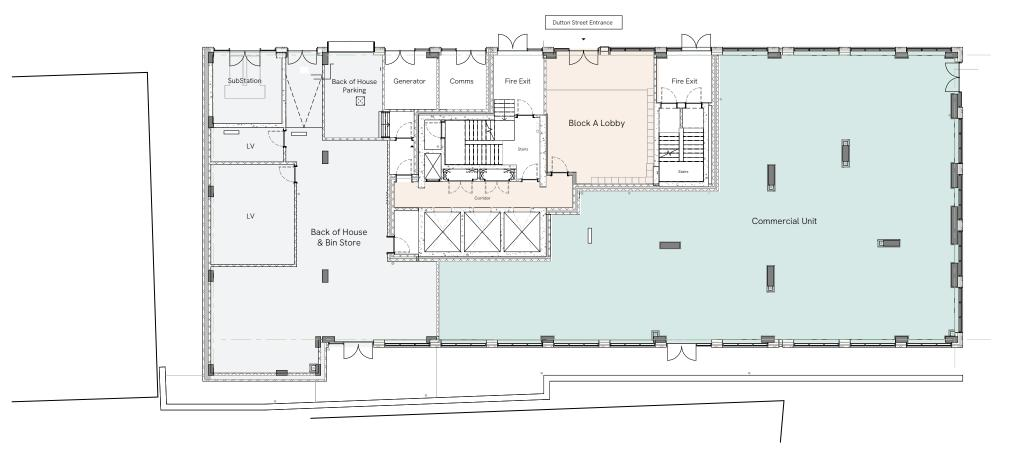


All dimensions are taken approximately from the middle of the pom (< >). Each layout may vary. All measurements may vary within the tolerance percentage agreed. The dimensions are not intended for use for carpet/flooring sizes, appliances or furniture. Kitchen layoutis indicative only and may be subject to change. Specification and finishes are subject to change if materials and appliances are discontinued or not readily available. Please ask Sales Consultant for further information.





DUTTON STREET





All dimensions are taken approximately from the middle of the oom (< >). Each layout may vary. All measurements may vary within the tolerance percentage agreed. The dimensions are not intended for use for carpet/flooring sizes, appliances or furniture. Kitchen layouts indicative only and may be subject to change. Specification and finishes are subject to change if materials a nd appliances are discontinued or not readily available. Please ask Sales Consultant for further information.

APARTMENTS

Specification

FLOORING

- Laminate wood flooring in kitchen, living area and hallway
- Carpets fitted in bedrooms
- Tiling to bathroom and en-suites

KITCHENS

- Kitchen cabinets
- Glass splashback
- Induction hob
- Stainless steel single oven
- Integrated fridge / freezer
- Extractor
- Integrated dishwasher
- Freestanding washer dryer
- Chrome taps and sink

BATHROOM

- Vanity unit
- Full size LED strip light mirror
- Floor mounted concealed cistern with control plate
- Basin and tap
- Bath, bath screen and shower, control valve
- Heated towel rail
- Toilet roll holder

ELECTRICAL

- Wall mounted electric panel heaters
- Integrated tv / reception system
- Access control
- Recessed lighting
- Fire alarm



SPACIOUS ONE, TWO & THREE BEDROOM APARTMENTS, DUPLEXES AND PENTHOUSES







BRIGHT & SPACIOUS LIVING SPACES

STYLISH KITCHEN WITH INDUCTION HOB

HIGH SPEC BATHROOM







Salboy International Ltd on behalf of Waterhouse Gardens gives notice to anyone who may read these particulars as follows: 1. These particulars are prepared for the guidance only of prospective purchasers. They are intended to give a fair overall description of the property but are not intended to constitute part of an offer or contract. 2. Any information contained herein (whether in the text, plans or photographs) is given in good condition or otherwise nor that any services or facilities are in good working order. 4. The photographs appearing in this brochure show only certain parts and aspects of the property at the time when the photographs were taken. Certain aspects may have changed since the photographs assumed that the property remains precisely as displayed in the photographs. Furthermore no assumptions should be made in respect of parts of the property which are not shown in the photographs. 5. Any areas, measurements or distances referred to herein are approximate only. 6. Where there is reference in these particulars to the fact that alterations have been carried out or that a particular use is made of any part of the property this is not intended to be a statement that any necessary planning, building regulations or other consents have been obtained and these matters must be verified by any intending purchaser. 7. Descriptions of a property are inevitably subjective and the descriptions contained herein are used in good faith as an opinion and not by way of statement of fact. Published August 2023, Salboy.co.uk. 8 All images used are for illustrative purposes only. These and the dimensions given are illustrative for this house type and individual properties may differ, in particular, final elevations of the property purchased may differ from those shown.